# **Partner Education Series**

Kendra Heredia, AVP National Business Development Christian Groux, VP Region III Business Development

April 16, 2024



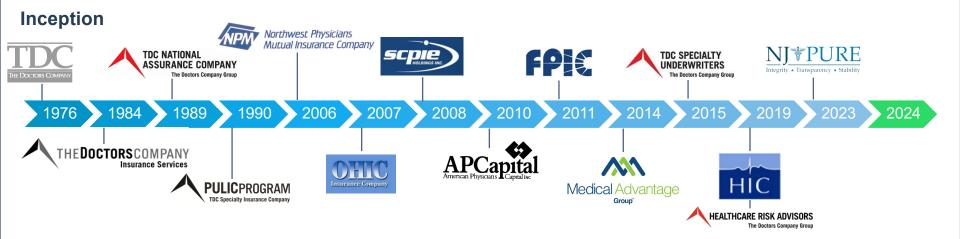
# Agenda

- Introductions
- The Doctors Company History & Overview
- Growth & Appetite
- Value Propositions
- Market Outlook

**Our Mission** 

To Advance, Protect, and Reward the Practice of Good Medicine

# **TDC Mergers & Acquisitions**





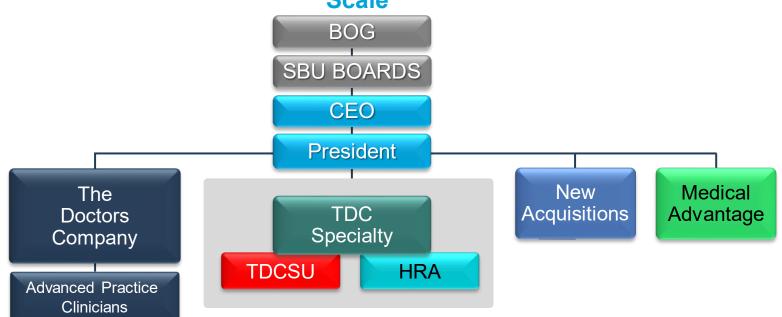
# Top 10 MPL Insurers 2022

Rank	Insurer	Direct Premiums Written	Company Type	Target Markets
1	Berkshire Hathaway	1,932,000	Multiline	All
2	The Doctors Company	1,128,000	Specialist	Physicians, Hospitals
3	ProAssurance	717,000	Specialist	Physicians, Other Professionals
4	CNA	636,000	Multiline	Other Professionals, Other Facilities
5	Coverys	526,000	Specialist	Physicians, Hospitals, Other Facilities
6	MAG Mutual	480,000	Specialist	Physicians
7	MCIC Vermont RRG	460,000	RRG	Hospitals
8	Liberty Mutual	329,000	Multiline	Other Professionals, Other Facilities
9	Chubb	209,000	Multiline	Other Professionals, Other Facilities
10	W.R. Berkley	202,000	Multiline	Hospitals, Other Professionals



# TDC Group 2024








# **TDC Group Customer Synergies**





# **National Leadership: The Doctors Company**







#### Richard E. Anderson MD, FACP Chairman and CEO

#### Robert E. White Jr.

President

#### Deepika Srivastava

**Chief Operating Officer** 



# Leadership: Region I











SteveJasonFreedmanSextonSVPVPRegionalBusinessOperating OfficerDevelopment

Deanna Christopherson VP Underwriting Allen Jones VP Claims Julie Ritzman VP PS/RM



# Leadership: Region II













Tammy Clark SVP Regional Operating Officer Brian Dalton VP Business Development Sonya Ziegler VP Underwriting Blake McLendon AVP Underwriting Brittnie Hayes VP Claims Paul Nagle VP PS/RM



# Leadership: Region III







Archer

VP

Underwriting

LouChristianSicilianGrouxSVPVPRegionalBusinessOperating OfficerDevelopment

Mike Tamucci VP Claims

Robin Wessels VP PS/RM



11

### **National Business Development**



Kline

SVP

**Business** 

Development



Bruce Anderson VP Business Development



Kendra Heredia AVP Business Development



Johanna Moreno Director Events



### **Regional Business Development**





**Edgard Gomez** Director Region I Zach Manoogian Director Region II

Jeff Shawcross Director Region II



# **Agency Support**





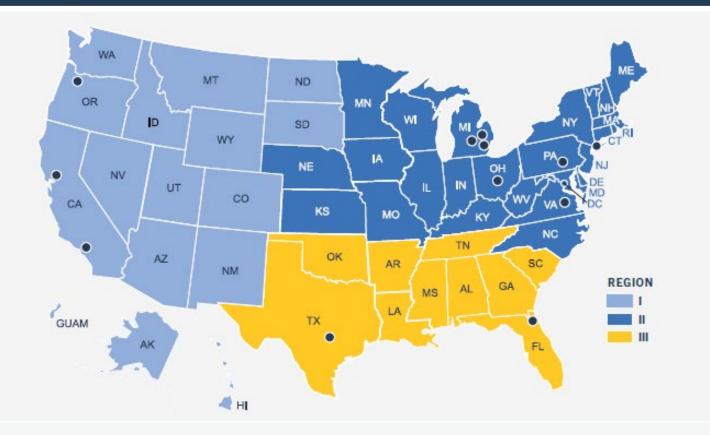


Matt McDowell VP Business Development Darren Aliga Manager Agency Management **Emma Diaz** Analyst II Agency Support **Tracy Warner** Analyst Agency Support





## **TDC MPL Business Development Contacts**





### **TDC MPL Business Development Contacts**

#### **REGION I**

Admitted Risks RegionIsubmissions@thedoctors.com

#### JASON SEXTON

(CA) 310.492.4781 jsexton@thedoctors.com

#### EDGARD M. GOMEZ, MHA

310.492.4752 egomez@thedoctors.com

#### REGION II

Admitted Risks Regionllsubmissions@thedoctors.com

BRIAN DALTON

(NJ, NY) 631.248.2701 brian.dalton@thedoctors.com

ZACH MANOOGIAN (IL, IN, KY, OH, MI, WV, PA) 614.255.7153 zmanoogian@thedoctors.com

JEFF SHAWCROSS (CT, DC, DE, IA, KS, MA, MD, ME, MN, MO, NC, NE, NH, RI, VA, VT, WI) 517.324.6740 jeff.shawcross@thedoctors.com

#### NATIONAL BUSINESS DEVELOPMENT KEY CONTACTS

BRUCE ANDERSON Vice President, National Business Development 707.226.0206 bruce.anderson@thedoctors.com

KENDRA HEREDIA Assistant Vice President, Business Development 512.275.1851 kheredia@thedoctors.com

#### REGION III

Admitted Risks RegionIIIsubmissions@thedoctors.com

CHRISTIAN GROUX 904.360.3090 cgroux@thedoctors.com



# **Agency Distribution & Benefits**

- Selective Distibution
- Chairman's Circle & Key Agency Program
  - o Find an Agent Link
  - Co-Marketing Funds
  - Annual Meeting Invitations
  - Annual International Incentive Trip Invitations
- Various Commission Incentive Programs
- Bonus Programs
- Joint Social Media Opportunities



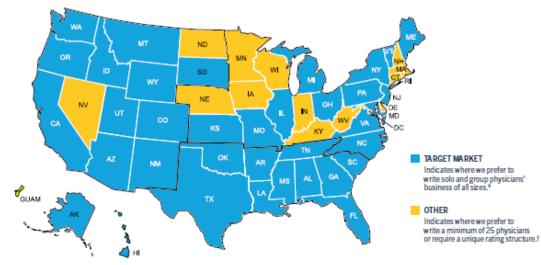
# Growth & Appetite

#### ADMITTED MPL APPETITE GUIDE

#### Solutions for Physicians, Surgeons, and Groups



The Doctors Company is driven to help you efficiently deliver the best insurance solutions for your clients. This guide geographically displays our preferred admitted medical professional liability (MPL) risks, so you can easily prioritize your submissions and successfully write more business with us.



\*All standard business in Maine and Vermont must be submitted through the Online Premium Indication feature in the Agent/Broker Portal.

<sup>†</sup>To quickly determine competitiveness in any state, whether blue or yellow, it is recommended that agents and brokers use the Online Premium Indication feature in the Agent/Broker Portal, with the exception of captive and alternative risk-structured programs as there are no state limits for these types of programs.

#### TARGET MARKETS AND COVERAGE OPTIONS

#### Primary Areas of Focus

- Solo and Group Physicians
  - All Sizes
  - Coverage for Affiliated Facilities
- Alternative Risk Solutions (Available in All States)
- Fronting Agreements (with or without captive reinsurance)
- Loss Portfolio Transfers

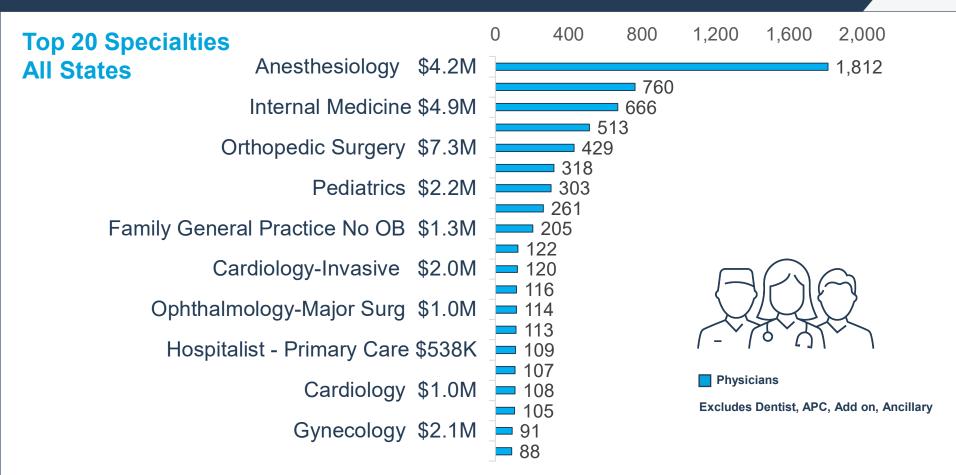
- Novations
- Excess/Umbrella Policies (with primary)

# **TDC MPL Clinicians by Specialty 12/31/23**

Rank	Specialty	Doctor Count	% of Member Count
1	General Dentistry	16,534	18.08%
2	Internal Medicine	6,331	6.92%
3	Per Diem	5,376	5.88%
4	Anesthesiology	5,232	5.72%
5	Family General Practice No Surgery	4,200	4.59%
6	Nurse Practitioner	4,068	4.45%
7	Certified Nurse Anesthetist	2,990	3.27%
8	Urgent Care Medicine	2,919	3.19%
9	Psychiatry	2,860	3.13%
10	Pediatrics	2,766	3.03%



# New Business Written 1/1/22 – 12/31/23



# Policy-Level Submissions +13.8% in 2023

# TDC MPL brokers wrote \$88.3M in new business premium

• \$59.5M MPL & \$28.8M HIC/HRA

# **Digital Enablement**

- Premium Indication (Quick Quote)
- APC: Fully operational across all states
- Dental: All states enabled on the new CORE platform



# **Value Propositions**

# **Company Strength At A Glance**





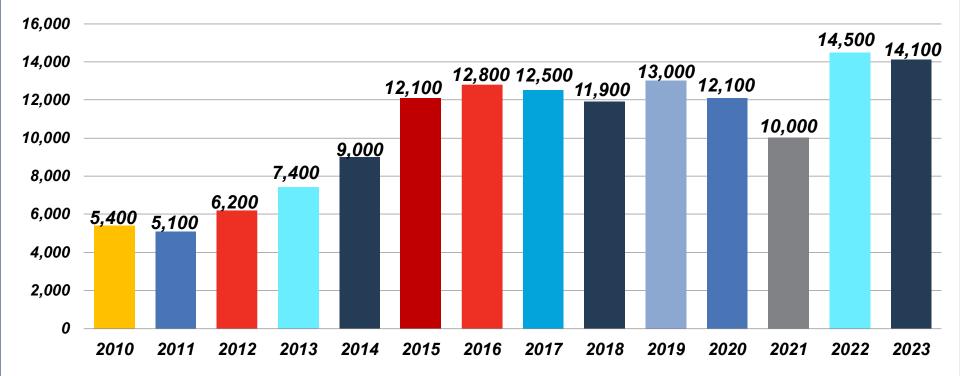
"strong" category for Insurer Financial Strength

# **Sustainable Financial Performance**

MPL Operating Results	2023 Results	
Gross Written Premium	\$ 843,414	
New Business Premium	\$ 59,518	
Standard Premium Retention	90%	
Standard Net Rate Change	3.1%	
Expense Ratio	24.8%	
Calendar Year Combined Ratio	97.6%	



### TDC MPL - 9th consecutive year of adding more than 10,000 new members





# The 2024 dividend amounts to \$14.7 million, totaling \$470 million to date.



# **Dividend Update**

State	2021	2022	2023	2024
Colorado	10%	5%	3%	-
Florida	4.5%	4%	5%	7%
ldaho	0%	5%	4%	2%
Illinois	-	-	-	8%
Maryland	3%	3%	5%	10%
Massachusetts	-	-	-	8%
Michigan	0%	3%	3%	7%
Montana	-	-	8%	8%
North Carolina	10%	5%	3%	6%



# **Dividend Update**

State	2021	2022	2023	2024
Ohio	8%	8%	6%	9%
Texas	-	-	-	5%
Virginia	7%	7%	5%	5%
Washington	-	5%	7.5%	7.5%
Wyoming	-	-	7.5%	10%
ACS	-	-	-	-
AAO-HNS	-	10%	10%	7%
AANS	-	-	-	-
ASPS	10%	-	-	4%



### **Tribute Plan**

\$25,000

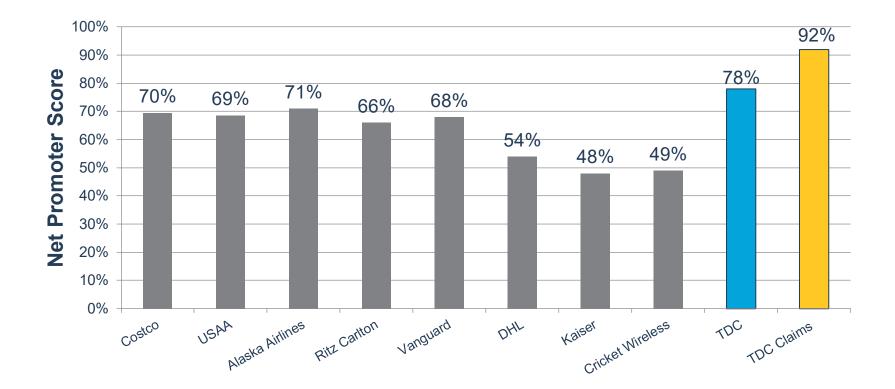


\$10,000.



30

## **Best Imaginable Service: Net Promoter Scores**





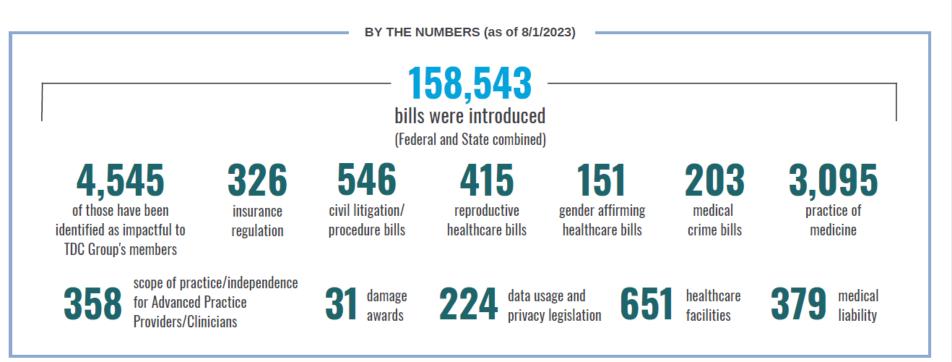
# We are your Advocates at all levels of Government, Nationwide: Legislative, Judicial, Regulatory

### **TDC Group Toolkit:**

- Dedicated in-house government relations team, TDC Group lobbyists & consultants at state and Federal levels
- Partnerships in every state including tort-reform and issue-oriented coalitions, trade associations, and professional societies
- TDC Member grassroots activation/outreach
- Political Action program



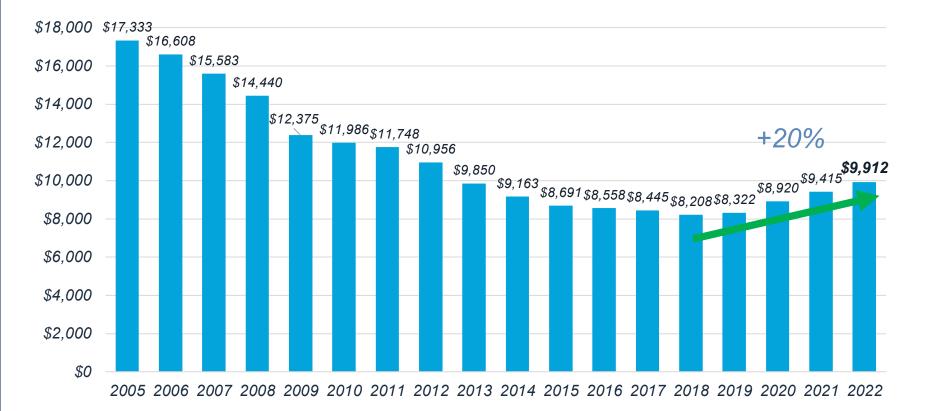
# **Legislative and Public Policy Environment**





# **MPL Market Outlook**

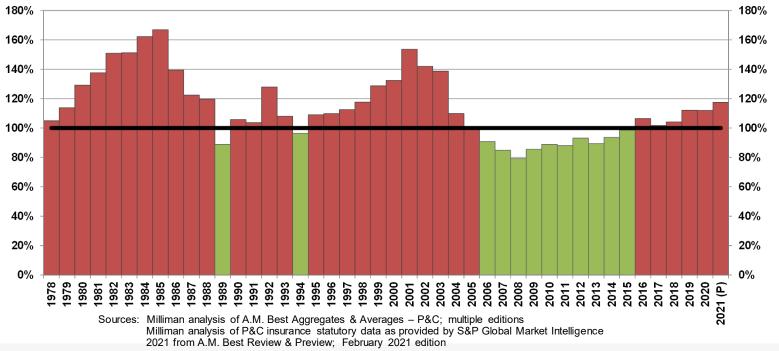
# **TDC MPL Average Physician Premium**





# **Firming Market Drivers**

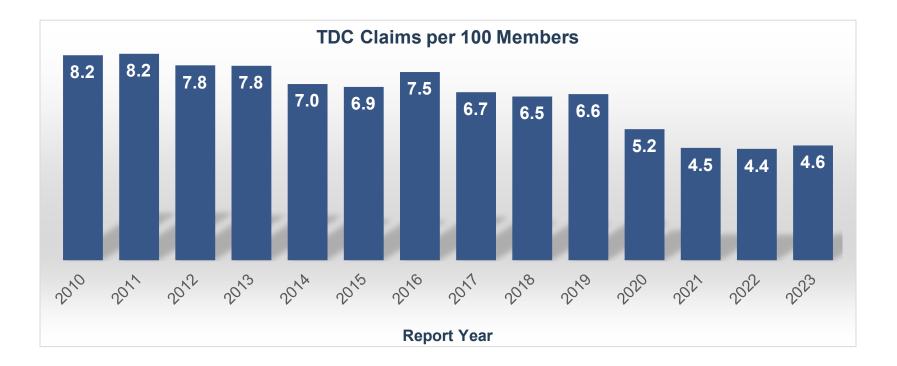
#### MPL Combined Ratio Industry Aggregate, after Policyholder Dividends





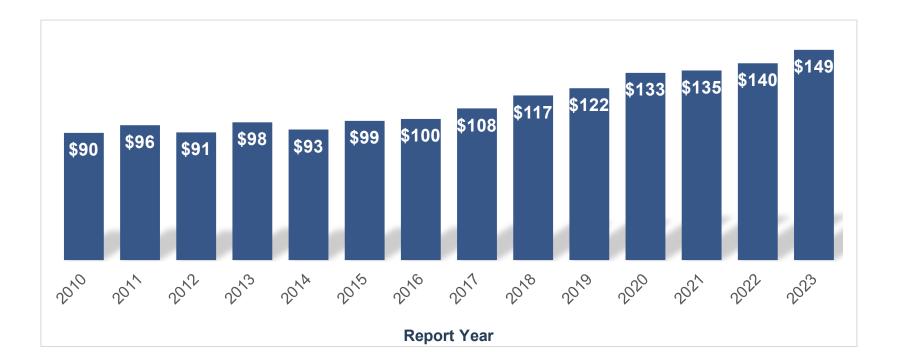
From Chad Karls' May 2021 Presentation "State of the MPL Insurance Industry." Used with permission.

# **TDC Frequency**



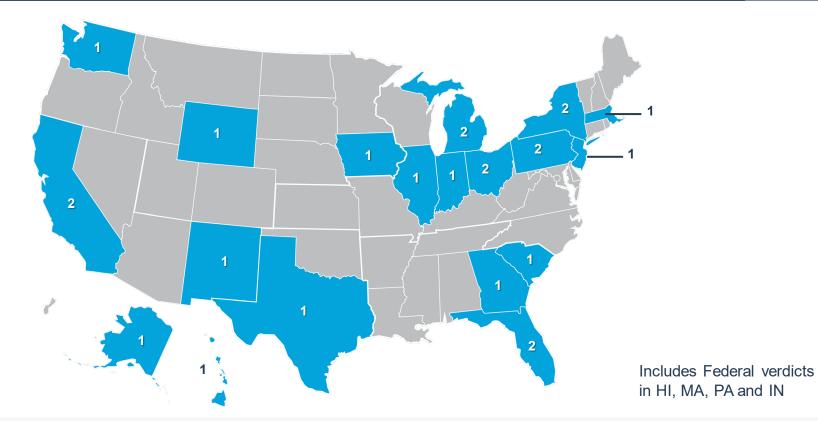


#### TDC Severity -Average Cost to Close Each Claim by Year Reported



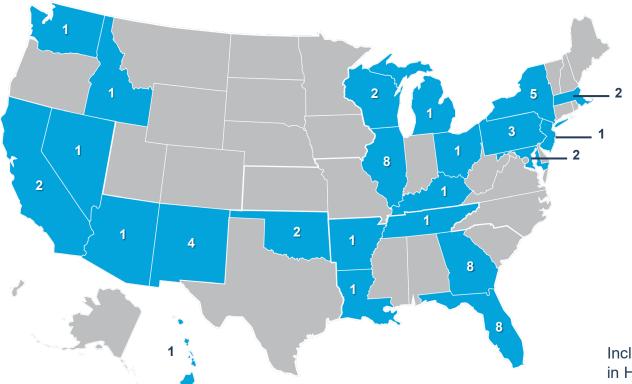


### 19 States, 25 MPL Jury Verdicts \$10M+ in 2018





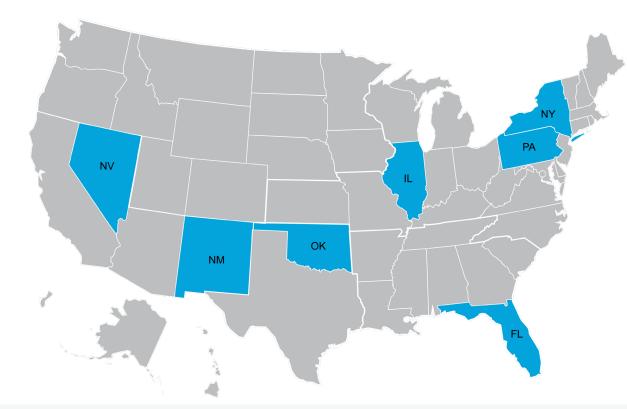
### 23 States, 58 MPL Jury Verdicts \$10M+ in 2023



Includes Federal verdicts in HI and OK



## States with Top MPL Jury Verdicts in 2023

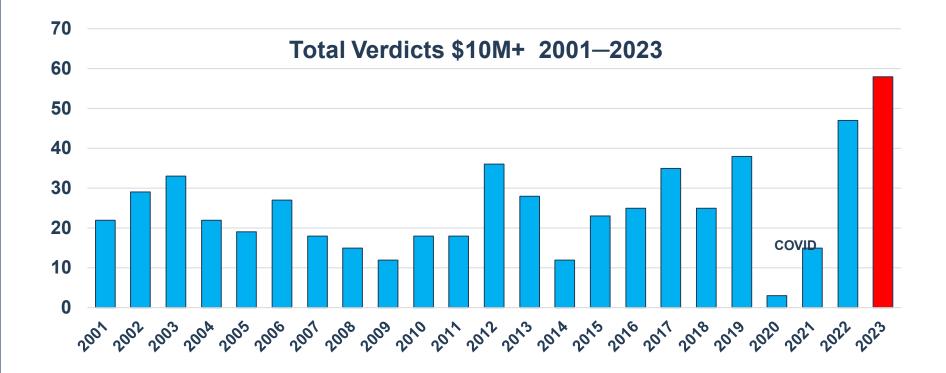


\$485.0M Rio Arriba Co., NM **\$261.4M** Sarasota Co., FL **\$182.7M** Philadelphia, PA **\$120.0M** Westchester Co., NY Federal Court (OK) \$82.0M \$68.0M **New Mexico** \$55.0M Chicago, IL \$52.0M Albuquerque, NM \$48.0M Broward Co., FL Las Vegas, NV\* \$47.0M



41

# Medical Professional Liability Jury Verdict Trends





### The State of Healthcare: Persistent Issues

Nuclear verdicts – a challenge that is here to stay

"Verdicts are the yardstick by which all settlements are measured. That's where the damage is done."

Robert E. White, President, TDC Group



# In Closing



Thank you for your partnership.